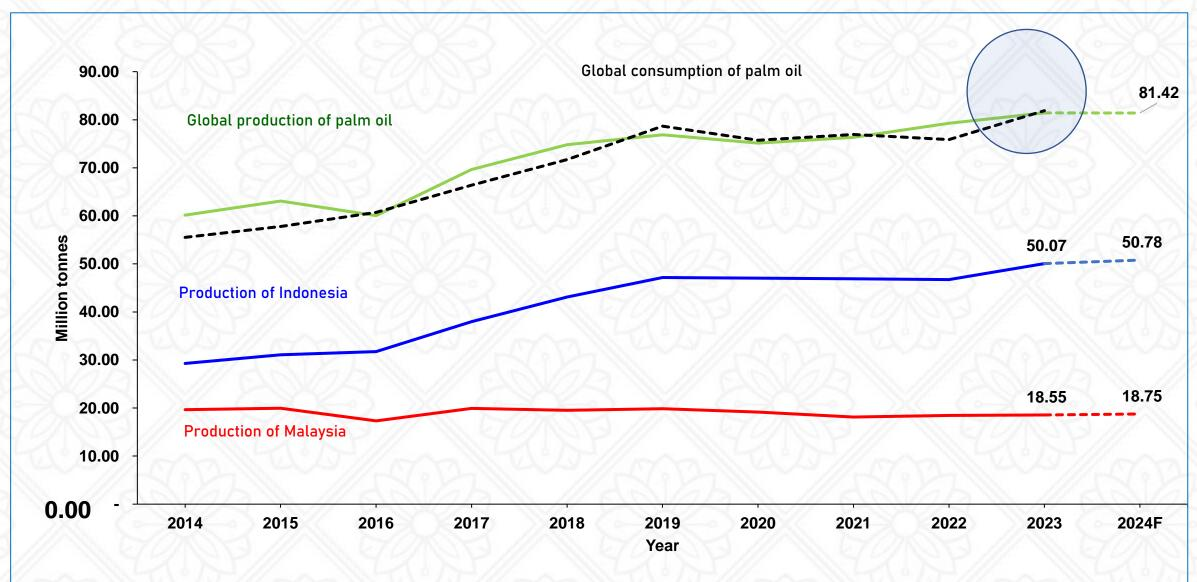
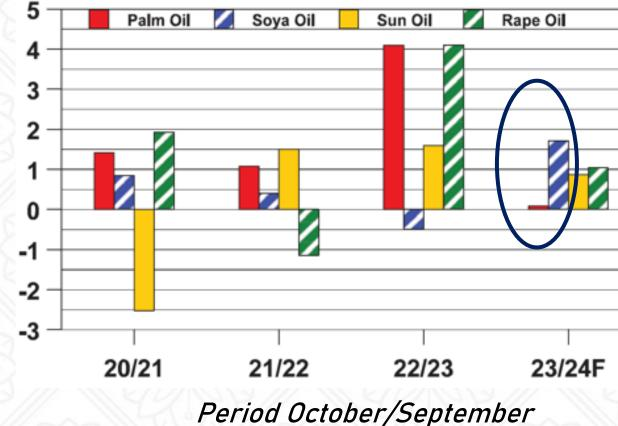
Global Production and Consumption of Palm Oil



Production change of major vegetable oils (year-on-year, million tonnes)

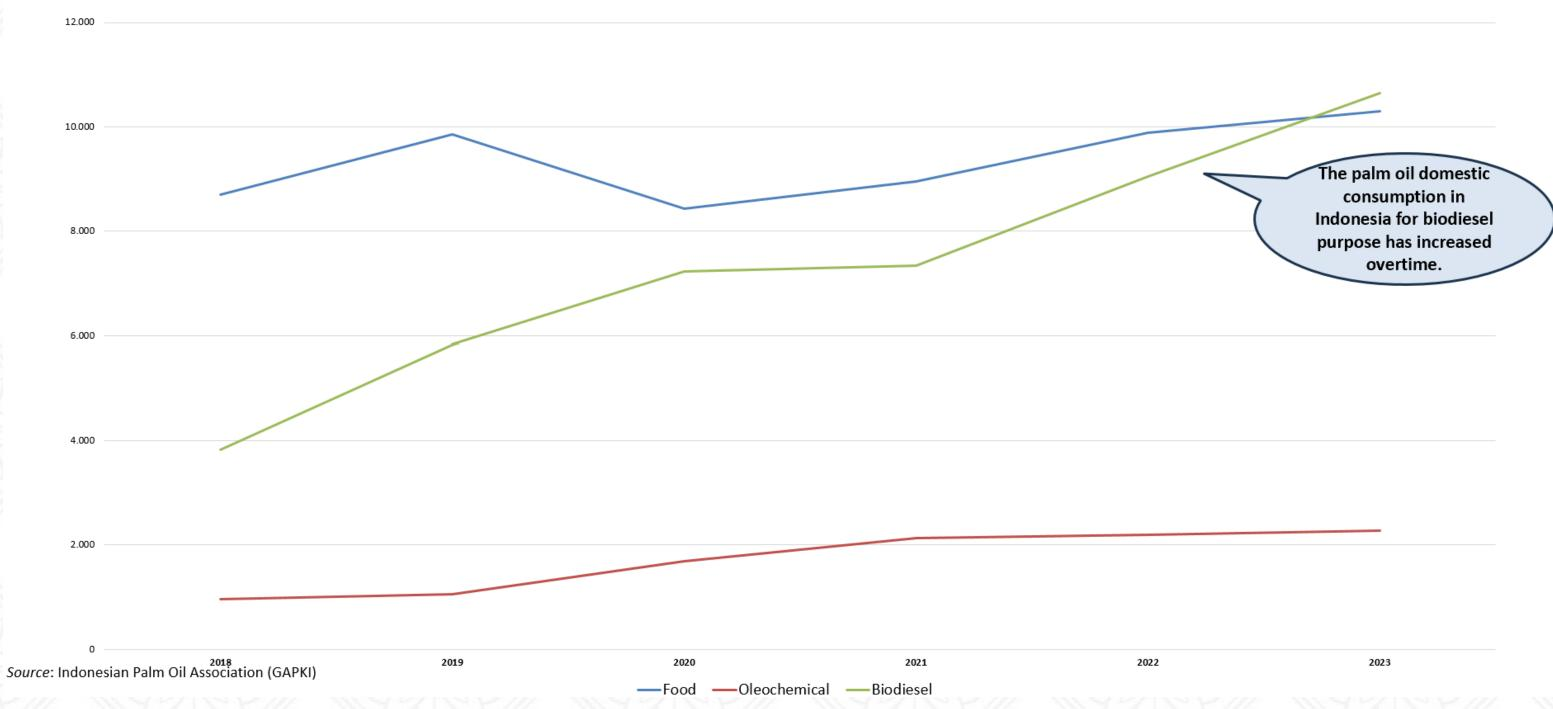


- Production: stagnating yield
- Consumption: positive growth

Palm oil producers are urged to intensify and accelerate replanting of old and unproductive trees



Indonesia Palm Oil Domestic Usage (1,000 tonnes)



However, the growth has been affecting exportable supply of palm oil in the global market, which affected the price competitiveness of palm oil with other vegetable oils.





National Dashboard Scheme

*Data integration and sharing will be set up in compliance

with the Non-Disclosure Agreement and Code of Conduct.

Existing Data Platform S*PER*BUN District **Private Sector** NGOs E-STDB others **National Dashboard System** SINAS Trader/ Farmer/ Sustainable bulking Processing Mill ransport Transport Company Destination District Transport terminal unit Plantation Development /storage Performance ■学校35か回 **National Dashboard Notes** Legal and Deforestation-Free **National Dashboard Note** Assessment are passed on at every point along the supply Forest Legal chain Deforestation Status from Free FAO KLHK

No Data Will be Shared without proper

Authorization



Every participant in the supply chain, from the farmers, company mills to the point of sale, records their transactions.

Once the product reaches the buyer, a barcode is attached to it. This barcode enables consumers to trace the entire journey from the farmer to the buyer.

The proposed Traceability System will use a **batching** system which is strengthened by a **bookkeeping** system that captures transaction volumes to ensure that legal and deforestation-free products are not mixed with those that are not.



Council of Palm Oil Producing Countries (CPOPC)